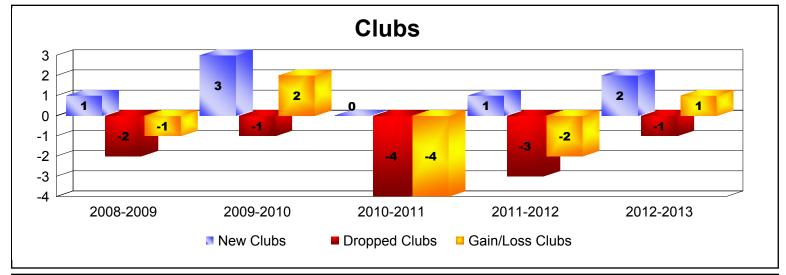
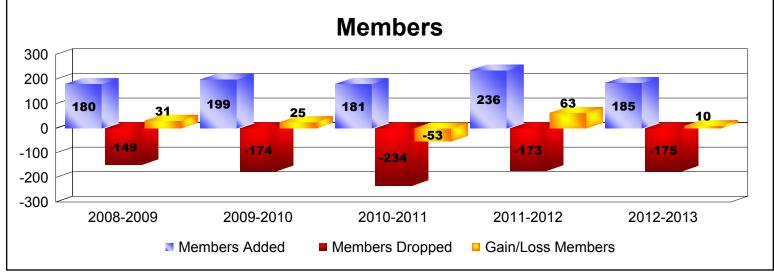
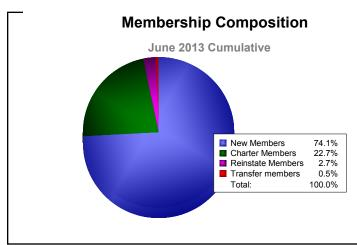
District LC 4

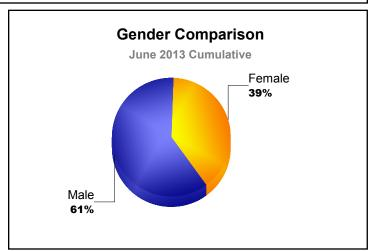
As of June 2013 Cumulative

Year	New Clubs	Dropped Clubs	Gain/ Loss Clubs	New Members	Charter Members	Reinstate Members	Transfer Members	Total Member Added	Total Members Dropped	Gain/ Loss Members
2008-2009	1	-2	-1	154	20	4	2	180	-149	31
2009-2010	3	-1	2	132	64	1	2	199	-174	25
2010-2011	0	-4	-4	172	0	4	5	181	-234	-53
2011-2012	1	-3	-2	205	25	5	1	236	-173	63
2012-2013	2	-1	1	137	42	5	1	185	-175	10
Average	1	-2	-1	160	30	4	2	196	-181	15









MBR0065 Page 1 of 1 9/12/2013 11:21:50AM